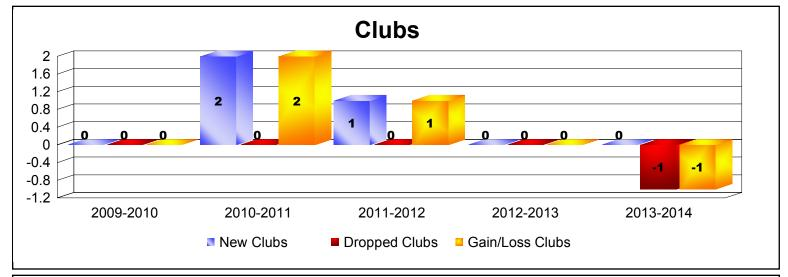
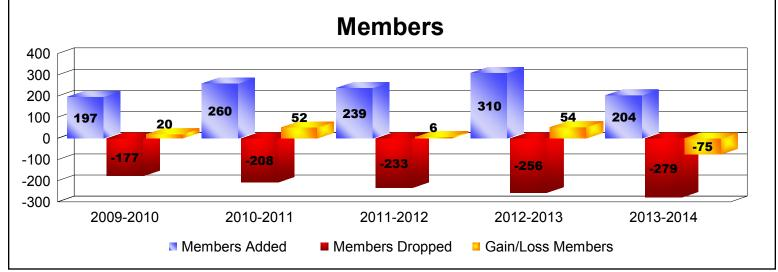
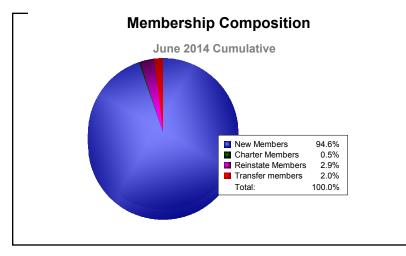
District 51 O

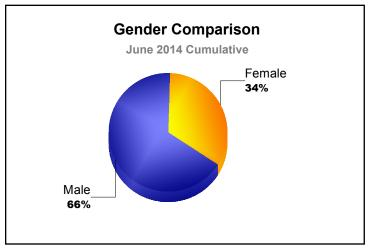
As of June 2014 Cumulative

Year	New Clubs	Dropped Clubs	Gain/ Loss Clubs	New Members	Charter Members	Reinstate Members	Transfer Members	Total Member Added	Total Members Dropped	Gain/ Loss Members
2009-2010	0	0	0	157	0	37	3	197	-177	20
2010-2011	2	0	2	190	58	11	1	260	-208	52
2011-2012	1	0	1	158	29	51	1	239	-233	6
2012-2013	0	0	0	286	1	20	3	310	-256	54
2013-2014	0	-1	-1	193	1	6	4	204	-279	-75
Average	1	0	0	197	18	25	2	242	-231	11









MBR0065 Page 1 of 1 9/2/2014 12:29:01PM